Attachment 1

Package RTL-1 (Six (6) Locations)

2-28-2019

<u>Updated 4-4-2019</u>

Space Identifier	Near Gate	Proposed Concept	Square Footage	-	inimum Annual Jarantee	Term in Years
A-2-100C-A01	A28	Currency Exchange	100	\$	106,000	7
D-1-BZ101	D 22 Customs	Currency Exchange	98	\$	147,000	7
D-2-DCX1	D 22 Landside	Currency Exchange	117	\$	161,000	7
D-2-SC106C	D 12	Currency Exchange	204	\$254,000		7
D-2-NC103B	D 24	Currency Exchange	251	\$702,000		7
D-2-NC136	D 34	Currency Exchange	100	\$147,000		7
Description			Bid Ran	ge	Propo	osed
Sale of Currency Exchange			6% - 9%	%		
Online S	<u>4%-7%</u>	<u>,</u>				
All Other gro	<u> 15% - 18</u>	<u>3%</u>				
<u>above category</u> Minimum Annual Guarantee			\$1,517,0	\$1,517,000 XXXXXXXX		XXXXX

Foreign exchange service locations must offer the highest level of service to the traveling public at competitive pricing. This includes carrying a large selection of international currencies, providing personalized customer assistance, and other services traditionally provided by currency exchange operations. Please state, in your proposal, how your company would meet fluctuations in demand as well as any additional services you would provide. For this package, location build- outs will be done in phases to ensure services are available during the transition.

PROPOSER'S ACKNOWLEDGEMENT FOR PACKAGE RTL-1

Name and Title of Signer:

(Print or Type)

Signature:

Date: _____

Minimum Requirements:

- 1. The operator must accept a minimum of three major credit cards including Visa, MasterCard, and American Express.
- 2. Must provide foreign exchange (FX), sales and purchases of all major world currencies, including legally tradable currencies for the countries served by the airlines operating from DFW.
- 3. Must provide exchange of foreign money and traveler's checks into U.S. currency and exchange of U.S. money and traveler's checks into foreign currency.
- 4. Must provide receipt and transmission of funds by wire.
- 5. Must provide sale of pre-paid debit cards.
- 6. Must provide sale of international phone cards.
- 7. Must provide Global Sim Cards.
- 8. Must provide sale of travel, flight, and personal affects insurance.
- 9. Demonstrate that your pricing falls within or below the DFW Airport Pricing Policy.
- 10. Proposer must identify the Reference Bank(s), or other source(s), to be used for the setting of rates of exchange in the interests of benchmarking and fair pricing.
- 11. Proposer must identify and explain fees above and beyond the exchange rate in their submitted merchandise/services list.

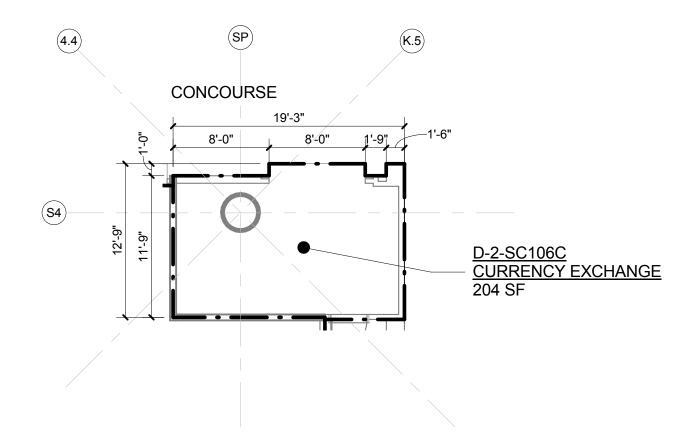
Desired:

1. Must provide sale of travel, flight, and personal affects insurance.

PACKAGE ACDBE/M/WBE Goals:

Area	Goal	Proposed
ACDBE	35%	
M/WBE	30%	

For more information on ACDBE/M/WBE requirements, see section 2.4 of the RFP.



THIS LEASE OUTLINE DRAWING IS PRELIMINARY AND INTENDED TO PROVIDE BASIC ARCHITECTURAL CHARACTERISTICS, APPROXIMATE DIMENSIONS AND OVERALL AREA OF SHELL LEASE SPACE. INFORMATION CONTAINED WITHIN IS SUBJECT TO CHANGE WITHOUT NOTICE. AS STATED IN GENERAL NOTES 1 AND 2, TENANT IS <u>REQUIRED</u> TO FIELD VERIFY ALL EXISTING CONDITIONS PRIOR TO COMMENCEMENT OF DESIGN WORK

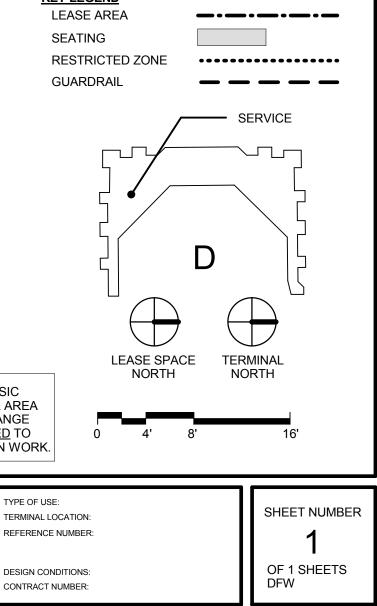
THIS WAS PRODUCED BY OR UNDER THE DIRECT SUPERVISON OF REGISTERED ARCHITECT RALPH BAUER, # 7484. THIS DOCUMENT IS INCOMPLETE AND MAY NOT BE USED FOR REGULATORY APPROVAL, PERMIT OR CONSTRUCTION.			
--	--	--	--

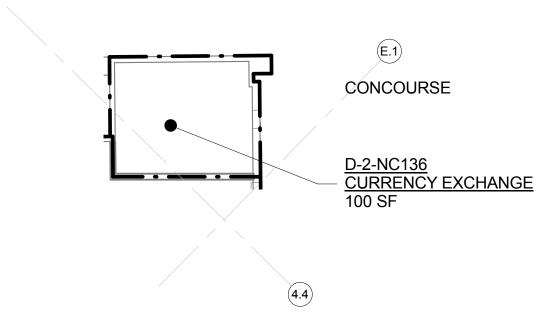
GENERAL NOTES:

- 1. ALL DIMENSIONS TO BE FIELD VERIFIED WITH AS-BUILT CONDITIONS AND COORDINATED WITH ALL WALL TYPES
- 2. OVERHEAD MEP AND STRUCTURAL CONDITIONS VARY. TENANT TO FIELD VERIFY AND CONFIRM ALL AS-BUILT CONDITIONS.
- **3.** REFER TO CONCESSIONS SERVICE MATRIX 7.6 FOR MEP AND STRUCTURAL CONDITIONS RELATIVE TO LEASE SPACE

LEASE OUTLINE LOCATION STANDARDS:

- 1. BETWEEN DEMISED CONCESSION UNITS LEASE LINE IS LOCATED ON THE CENTERLINE OF DEMISING WALLS.
- 2. BETWEEN CONCESSION UNITS AND HOLD LOUNGE AREAS LEASE LINE IS LOCATED ON THE HOLD LOUNGE SIDE OF THE DEMISING WALL.
- 3. FACING CONCOURSE CIRCULATION LEASE LINE IS LOCATED AT THE OUTSIDE FACE OF GLAZING SYSTEM.
- **4.** FACING AIRFIELD LEASE LINE IS LOCATED AT THE OUTSIDE FACE OF GLASS.





THIS LEASE OUTLINE DRAWING IS PRELIMINARY AND INTENDED TO PROVIDE BASIC ARCHITECTURAL CHARACTERISTICS, APPROXIMATE DIMENSIONS AND OVERALL AREA OF SHELL LEASE SPACE. INFORMATION CONTAINED WITHIN IS SUBJECT TO CHANGE WITHOUT NOTICE. AS STATED IN GENERAL NOTES 1 AND 2, TENANT IS REQUIRED TO FIELD VERIFY ALL EXISTING CONDITIONS PRIOR TO COMMENCEMENT OF DESIGN WORK.

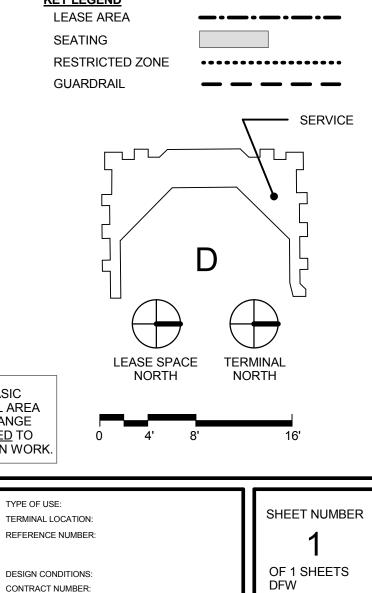
THIS WAS PRODUCED BY OR UNDER THE DIRECT SUPERVISON OF REGISTERED ARCHITECT RALPH BAUER, # 7484. THIS DOCUMENT IS INCOMPLETE AND MAY NOT BE USED FOR REGULATORY APPROVAL, PERMIT OR CONSTRUCTION.	DATE OF ISSUE: DATE REVISION		
--	--	--	--

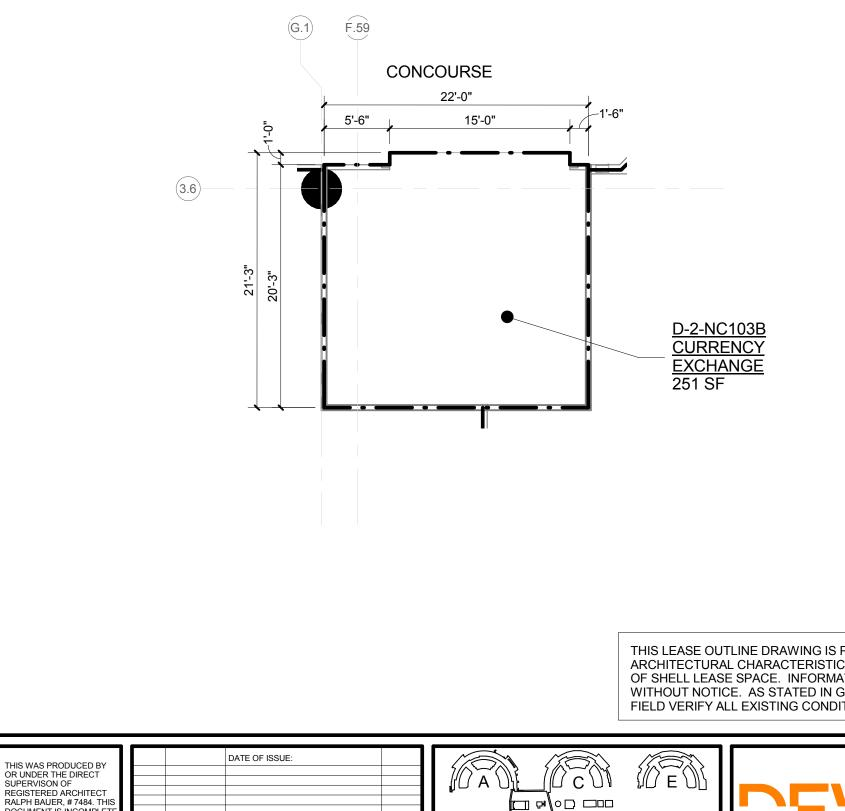
GENERAL NOTES:

- 1. ALL DIMENSIONS TO BE FIELD VERIFIED WITH AS-BUILT CONDITIONS AND COORDINATED WITH ALL WALL TYPES
- 2. OVERHEAD MEP AND STRUCTURAL CONDITIONS VARY. TENANT TO FIELD VERIFY AND CONFIRM ALL AS-BUILT CONDITIONS.
- **3.** REFER TO CONCESSIONS SERVICE MATRIX 7.6 FOR MEP AND STRUCTURAL CONDITIONS RELATIVE TO LEASE SPACE

LEASE OUTLINE LOCATION STANDARDS:

- 1. BETWEEN DEMISED CONCESSION UNITS LEASE LINE IS LOCATED ON THE CENTERLINE OF DEMISING WALLS.
- 2. BETWEEN CONCESSION UNITS AND HOLD LOUNGE AREAS LEASE LINE IS LOCATED ON THE HOLD LOUNGE SIDE OF THE DEMISING WALL.
- 3. FACING CONCOURSE CIRCULATION LEASE LINE IS LOCATED AT THE OUTSIDE FACE OF GLAZING SYSTEM.
- 4. FACING AIRFIELD LEASE LINE IS LOCATED AT THE OUTSIDE FACE OF GLASS.





В

ΒY

REVISION

⁻⁻D

DOCUMENT IS INCOMPLETE AND MAY NOT BE USED

9/25/2013

DATE

NO.

FOR REGULATORY

CONSTRUCTION.

APPROVAL, PERMIT OR

THIS LEASE OUTLINE DRAWING IS PRELIMINARY AND INTENDED TO PROVIDE BASIC ARCHITECTURAL CHARACTERISTICS, APPROXIMATE DIMENSIONS AND OVERALL AREA OF SHELL LEASE SPACE. INFORMATION CONTAINED WITHIN IS SUBJECT TO CHANGE WITHOUT NOTICE. AS STATED IN GENERAL NOTES 1 AND 2, TENANT IS <u>REQUIRED</u> TO FIELD VERIFY ALL EXISTING CONDITIONS PRIOR TO COMMENCEMENT OF DESIGN WORK

CORGAN

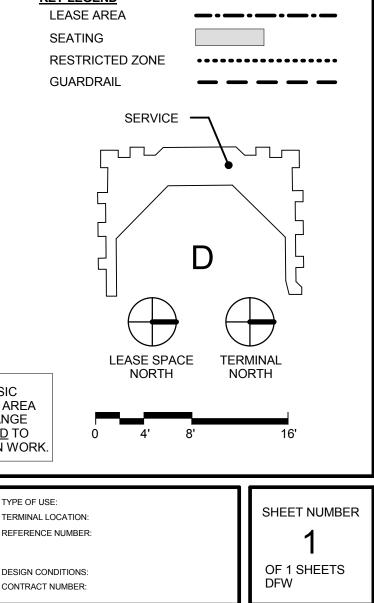
JACOBS

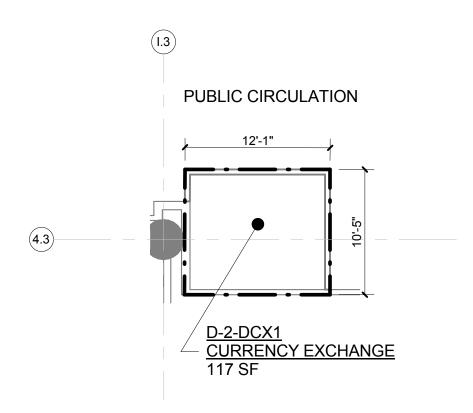
GENERAL NOTES:

- 1. ALL DIMENSIONS TO BE FIELD VERIFIED WITH AS-BUILT CONDITIONS AND COORDINATED WITH ALL WALL TYPES
- 2. OVERHEAD MEP AND STRUCTURAL CONDITIONS VARY. TENANT TO FIELD VERIFY AND CONFIRM ALL AS-BUILT CONDITIONS.
- **3.** REFER TO CONCESSIONS SERVICE MATRIX 7.6 FOR MEP AND STRUCTURAL CONDITIONS RELATIVE TO LEASE SPACE

LEASE OUTLINE LOCATION STANDARDS:

- 1. BETWEEN DEMISED CONCESSION UNITS LEASE LINE IS LOCATED ON THE CENTERLINE OF DEMISING WALLS.
- 2. BETWEEN CONCESSION UNITS AND HOLD LOUNGE AREAS LEASE LINE IS LOCATED ON THE HOLD LOUNGE SIDE OF THE DEMISING WALL.
- 3. FACING CONCOURSE CIRCULATION LEASE LINE IS LOCATED AT THE OUTSIDE FACE OF GLAZING SYSTEM.
- **4.** FACING AIRFIELD LEASE LINE IS LOCATED AT THE OUTSIDE FACE OF GLASS.





THIS LEASE OUTLINE DRAWING IS PRELIMINARY AND INTENDED TO PROVIDE BASIC ARCHITECTURAL CHARACTERISTICS, APPROXIMATE DIMENSIONS AND OVERALL AREA OF SHELL LEASE SPACE. INFORMATION CONTAINED WITHIN IS SUBJECT TO CHANGE WITHOUT NOTICE. AS STATED IN GENERAL NOTES 1 AND 2, TENANT IS <u>REQUIRED</u> TO FIELD VERIFY ALL EXISTING CONDITIONS PRIOR TO COMMENCEMENT OF DESIGN WORK

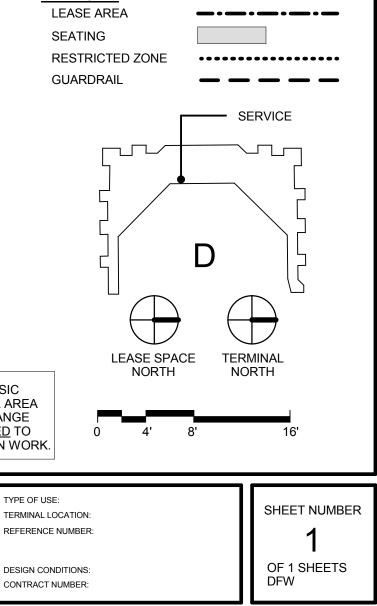
THIS WAS PRODUCED BY	DATE OF ISSUE:			JACOBS
OR UNDER THE DIRECT SUPERVISON OF			∬(/A \) <u>}[</u> (//C \) ↓ //E \)	UNCODU
REGISTERED ARCHITECT RALPH BAUER, # 7484. THIS				
DOCUMENT IS INCOMPLETE AND MAY NOT BE USED FOR REGULATORY	9/25/2013			
APPROVAL, PERMIT OR CONSTRUCTION.	NO. DATE REVISION	BY		

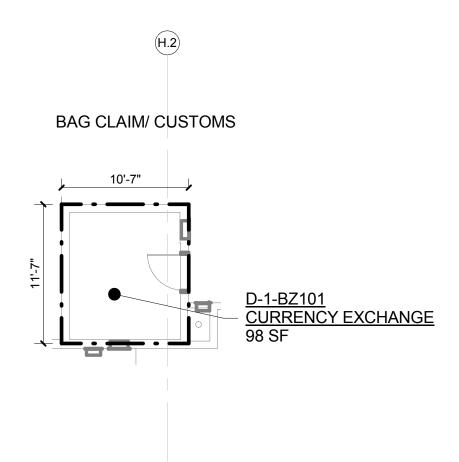
GENERAL NOTES:

- 1. ALL DIMENSIONS TO BE FIELD VERIFIED WITH AS-BUILT CONDITIONS AND COORDINATED WITH ALL WALL TYPES
- 2. OVERHEAD MEP AND STRUCTURAL CONDITIONS VARY. TENANT TO FIELD VERIFY AND CONFIRM ALL AS-BUILT CONDITIONS.
- **3.** REFER TO CONCESSIONS SERVICE MATRIX 7.6 FOR MEP AND STRUCTURAL CONDITIONS RELATIVE TO LEASE SPACE

LEASE OUTLINE LOCATION STANDARDS:

- 1. BETWEEN DEMISED CONCESSION UNITS LEASE LINE IS LOCATED ON THE CENTERLINE OF DEMISING WALLS.
- 2. BETWEEN CONCESSION UNITS AND HOLD LOUNGE AREAS LEASE LINE IS LOCATED ON THE HOLD LOUNGE SIDE OF THE DEMISING WALL.
- 3. FACING CONCOURSE CIRCULATION LEASE LINE IS LOCATED AT THE OUTSIDE FACE OF GLAZING SYSTEM.
- **4.** FACING AIRFIELD LEASE LINE IS LOCATED AT THE OUTSIDE FACE OF GLASS.





THIS LEASE OUTLINE DRAWING IS PRELIMINARY AND INTENDED TO PROVIDE BASIC ARCHITECTURAL CHARACTERISTICS, APPROXIMATE DIMENSIONS AND OVERALL AREA OF SHELL LEASE SPACE. INFORMATION CONTAINED WITHIN IS SUBJECT TO CHANGE WITHOUT NOTICE. AS STATED IN GENERAL NOTES 1 AND 2, TENANT IS REQUIRED TO FIELD VERIFY ALL EXISTING CONDITIONS PRIOR TO COMMENCEMENT OF DESIGN WORK

THIS WAS PRODUCED BY OR UNDER THE DIRECT SUPERVISON OF REGISTERED ARCHITECT RALPH BAUER, # 7484. THIS DOCUMENT IS INCOMPLETE AND MAY NOT BE USED FOR REGULATORY APPROVAL, PERMIT OR CONSTRUCTION.		BY			AN
--	--	----	--	--	----

GENERAL NOTES:

- 1. ALL DIMENSIONS TO BE FIELD VERIFIED WITH AS-BUILT CONDITIONS AND COORDINATED WITH ALL WALL TYPES
- 2. OVERHEAD MEP AND STRUCTURAL CONDITIONS VARY. TENANT TO FIELD VERIFY AND CONFIRM ALL AS-BUILT CONDITIONS.
- 3. REFER TO CONCESSIONS SERVICE MATRIX 7.6 FOR MEP AND STRUCTURAL CONDITIONS RELATIVE TO LEASE SPACE

LEASE OUTLINE LOCATION STANDARDS:

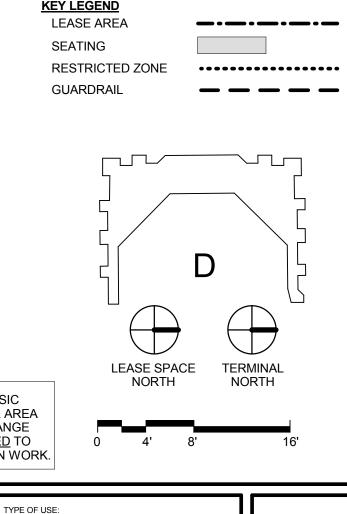
- 1. BETWEEN DEMISED CONCESSION UNITS LEASE LINE IS LOCATED ON THE CENTERLINE OF DEMISING WALLS.
- 2. BETWEEN CONCESSION UNITS AND HOLD LOUNGE AREAS LEASE LINE IS LOCATED ON THE HOLD LOUNGE SIDE OF THE DEMISING WALL.
- 3. FACING CONCOURSE CIRCULATION LEASE LINE IS LOCATED AT THE OUTSIDE FACE OF GLAZING SYSTEM.
- 4. FACING AIRFIELD LEASE LINE IS LOCATED AT THE OUTSIDE FACE OF GLASS.

KEY LEGEND

TERMINAL LOCATION: REFERENCE NUMBER:

DESIGN CONDITIONS:

CONTRACT NUMBER:



SHEET NUMBER

OF 1 SHEETS

DFW

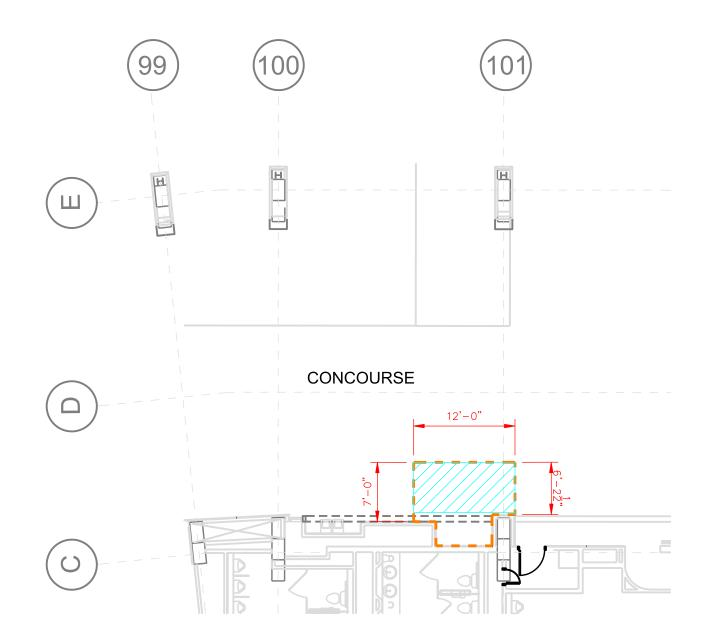


NOTHING MAY BE ATTACHED TO THE BUILDING IN THE SHADED AREA ALSO NO FURNITURE OR FIXTURES IN THIS AREA

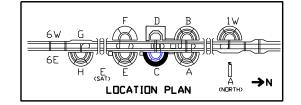
GENERAL NOTES:

- 1. ALL DIMENSIONS TO BE FIELD VERIFIED WITH AS-BUILT CONDITIONS AND COORDINATED WITH ALL WALL TYPES
- 2. OVERHEAD MEP AND STRUCTURAL CONDITIONS VARY. TENANT TO FIELD VERIFY AND CONFIRM ALL AS-BUILT CONDITIONS.
- 3. REFER TO CONCESSIONS SERVICE MATRIX 7.6 FOR MEP AND STRUCTURAL CONDITIONS **RELATIVE TO LEASE SPACE**
- LEASE OUTLINE LOCATION STANDARDS:
- 1. BETWEEN DEMISED CONCESSION UNITS LEASE LINE IS LOCATED ON THE CENTERLINE OF DEMISING WALLS.
- 2. BETWEEN CONCESSION UNITS AND HOLD LOUNGE AREAS LEASE LINE IS LOCATED ON THE HOLD LOUNGE SIDE OF THE DEMISING WALL.
- 3. FACING CONCOURSE CIRCULATION LEASE LINE IS LOCATED AT THE OUTSIDE FACE OF GLAZING SYSTEM.
- 4. FACING AIRFIELD LEASE LINE IS LOCATED AT THE OUTSIDE FACE OF GLASS.
- 5. TERMINAL TERRAZZO TO BE PROTECTED BY TENANT

THIS LEASE OUTLINE DRAWING IS PRELIMINARY AND IS INTENDED TO PROVIDE A BASIC ARCHITECTURAL CHARACTERISTICS, APPROXIMATE DIMENSIONS AND OVERALL AREA OF SHELL LEASE SPACE. INFORMATION CONTAINED WITHIN IS SUBJECT TO CHANGE WITHOUT NOTICE. AS STATED IN GENERAL NOTES 1 AND 2, TENANT IS REQUIRED TO FIELD VERIFY ALL EXISTING CONDITIONS PRIOR TO COMMENCEMENT OF DESIGN WORK







DALLAS / FORT WORTH INTERNATIONAL AIRPORT

DRAWN BY: DNORRIS APPROVED BY: ISSUE DATE: 03.19.2019

TYPE OF USE: CONCESSIONS CURRENCY EXCHANGE KIOSK TERMINAL LOCATION: TERMINAL A CONCOURSE REFERENCE NUMBER: GATE: 26 DESIGN CONDITION: KIOSK-UNPRESCRIBED. TPM APPROVAL **REQUIRED ON ALL DESIGN ELEMENTS** CONTRACT NUMBER:





SHEET NUMBER